

UKRAINE RESPONSE

Displacement Tracking Matrix



DTM OPERATIONS IN THE REGION



19 countries



150,556 surveys



260 enumerators




DICPLACEMENT TRACKING MATRIX SURVEYS IN THE BALTICS



LITHUANIA

6 March to 29 November 2023




88% women 12% men



1656 surveys

LATVIA

3 January to 21 December 2023




63% women 37% men



1155 surveys

ESTONIA

15 March to 22 December 2023



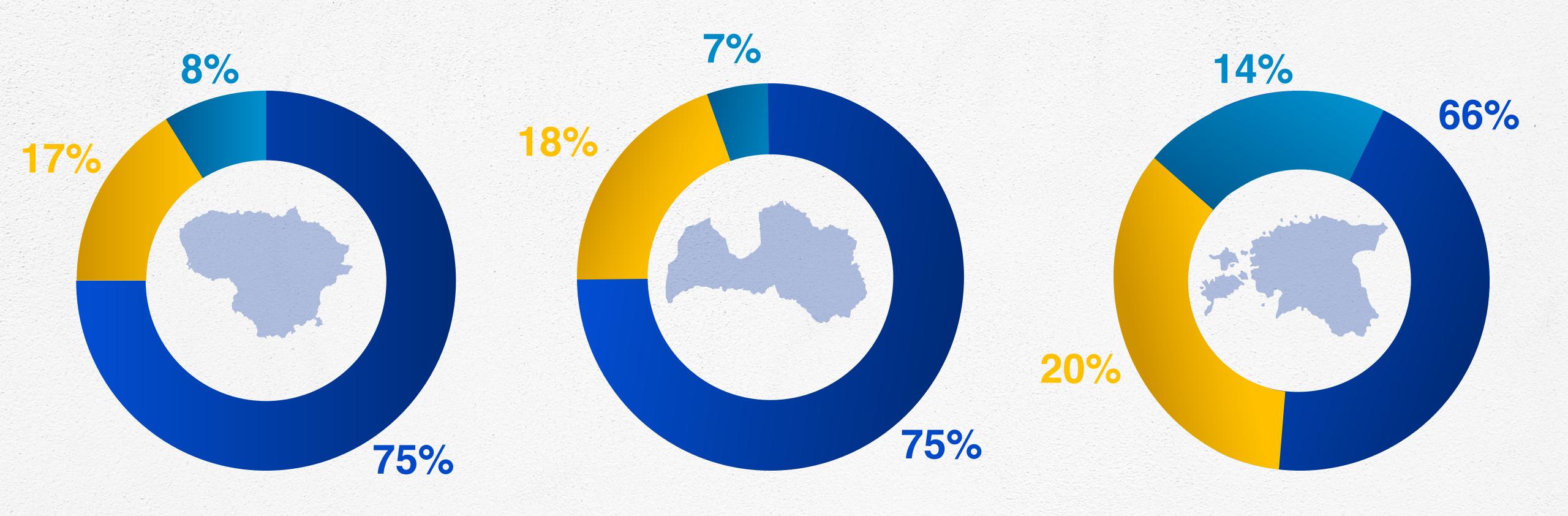
75% women 25% men



2382 surveys



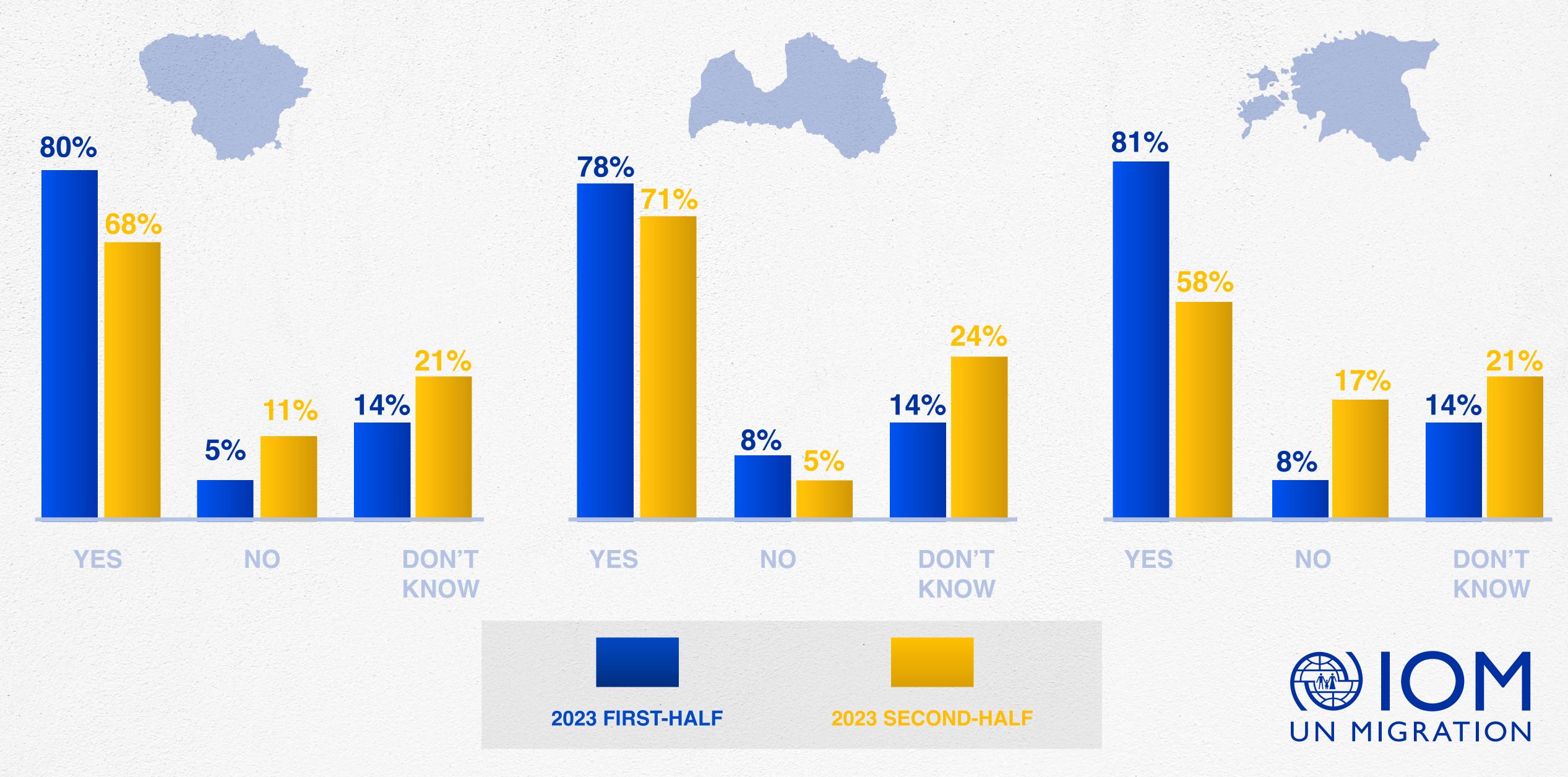
RETURNING TO UKRAINE WHEN SAFE



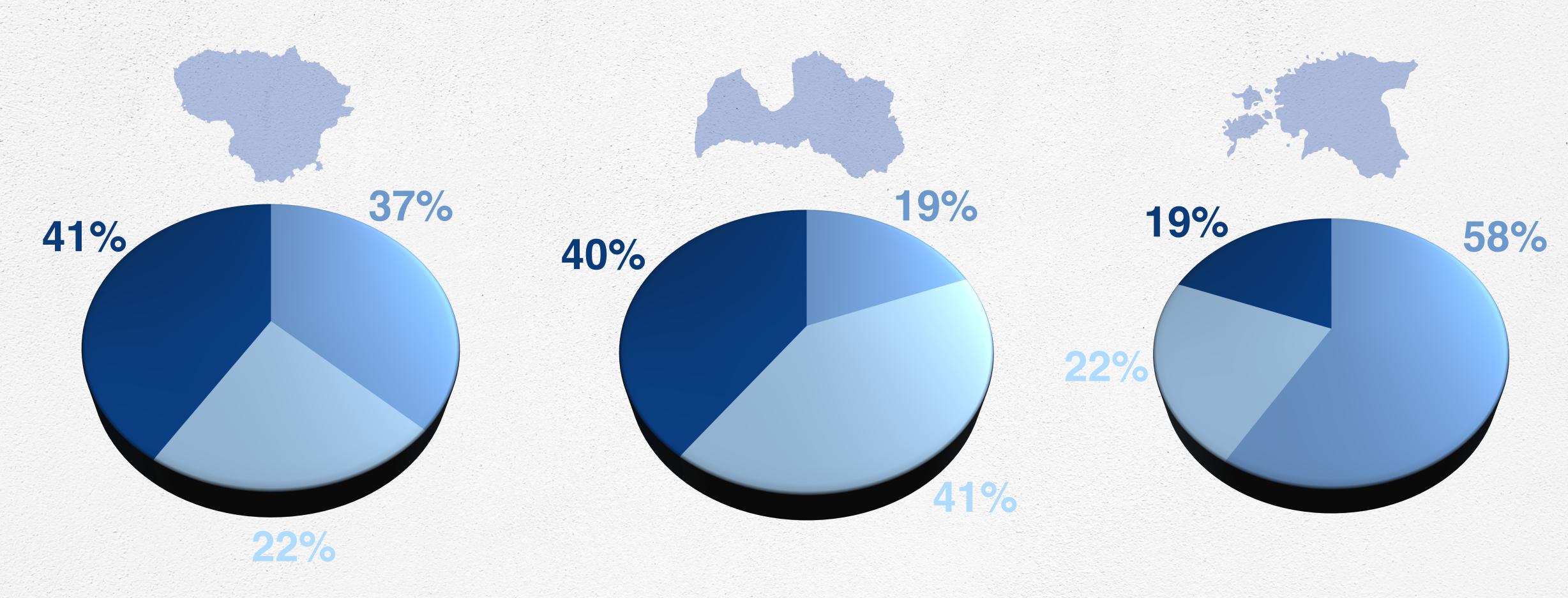




RETURNING TO UKRAINE WHEN SAFE



EMPLOYMENT STATUS









INCLUSION CHALLENGES



25% Financial issues

21% Language barrier

19% Long-term housing

19% Suitable job

9% Access to social services/administration





LATVIA

38% Financial issues

31% Suitable job

28% Language barrier

17% Long-term housing

17% Rasism/xenophobia





ESTONIA

42% Language barrier

33% Suitable job

21% Long-term housing

13% Financial issues

9% Discrimination (accessing services, accommodation, information etc.)





LITHUANIA

23% > 27%

Financial issues

15% > 27%

Language barrier

15% > 23%

Suitable job

14% > 24%

Long-term housing

11% > 11%

Access to social services

LATVIA

36% > 44%

Financial issues

31% > 11%

Language barrier

29% > 44%

Suitable job

20% > 11%

Racism/xenophobia

18% > 11%

Long-term housing

ESTONIA

30% > 47%

Language barrier

24% > 36%

Suitable job

15% > 23%

Long-term housing

5% > 11%


Discrimination

4% > 17%

Financial issues

PRIORITY NEEDS







35% Financial support

24% Health services

19% Employment/job

19% Medicines

17% Personal hygiene and sanitary supplies

73% General information

21% Food products

8% Long-term accommodation

7% Employment/job

7% Financial support

32% Language courses

27% Financial support

25% Employment/job


20% Health services

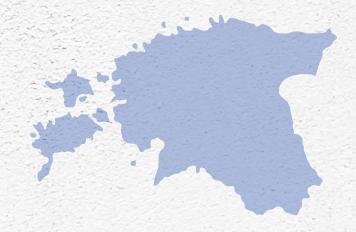
16% Documentation



HUMANITARIAN ASSISTANCE

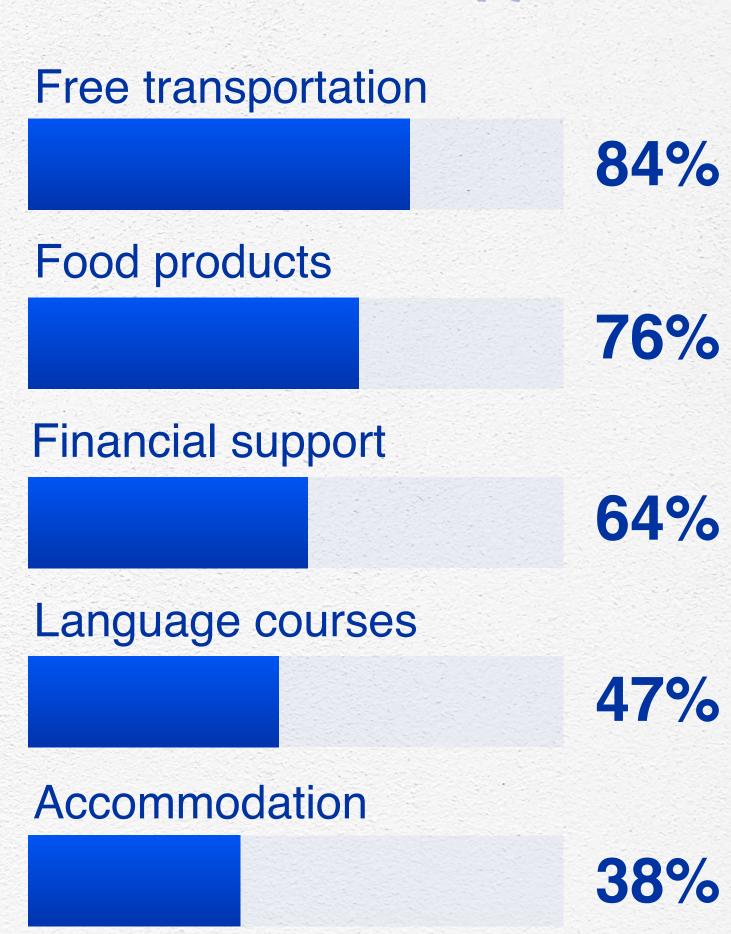






| Food products/meals | |
|--------------------------|-------|
| | 89% |
| Hygiene and sanitary sup | plies |
| | 85% |
| Financial support | |
| | 81% |
| Free transportation | |
| | 64% |
| Clothes & shoes | |
| | 53% |

| Food prod | ducts/mea | als |
|------------|------------|--------------|
| | | 85% |
| Free trans | sportatior | 1 |
| | | 44% |
| Hygiene a | and sanita | ary supplies |
| | | 39% |
| Financial | support | |
| | | 33% |
| Accommo | odation | |
| | | 32% |



THANK YOU